Thrive Flower

Sample 442-110624-062

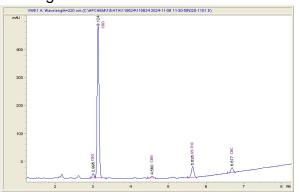
D9:CBD MCT Tincture

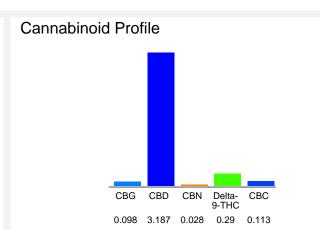
Sample Submitted: 11-06-2024; Report Date: 11-13-2024 Sample Density: 940 mg/ml; Sample Unit Size: 28.40 g

D9:CBD MCT Tincture

Tincture

Chromatogram





Cannabinoid Profile by HPLC

0.29%

Delta-9-THC

3.19%

CBD

Cannabinoid	% wt	mg/ml	mg/unit
CBG	0.098	0.9212	27.83
CBD	3.187	29.96	905.11
CBN	0.028	0.2632	7.952
Delta-9-THC	0.29	2.726	82.36
CBC	0.113	1.062	32.09
Total Cannabinoids	3.72	34.9	1055.3
Calculated Total THC	0.29	2.73	82.36
Calculated CBD Yield	3.19	29.96	905.11

Calculated Total THC = Delta-9-THC + 0.877 * THCA
Calculated Maximum CBD Yield = CBD + 0.877 * CBDA


3.72%

Total Cannabinoids

Marin Analytics, LLC

250 Bel Marin Keys Blvd, Suite D4 Novato, CA 94949

833-321-TEST / info@marinanalytics.com



Mike Clemmons Lab Manager

This sample has been tested by Marin Analytics, LLC using valid testing methodologies and a quality system. Values reported relate only to the sample tested. Marin Analytics, LLC makes no claims as to the efficacy, safety, or other risks associated with any detected or non-detected levels of any compounds reported herein. This Certificate shall not be reproduced except in full without the written approval of Marin Analytics, LLC. Copyright 2023 Marin Analytics, LLC All Rights Reserved.